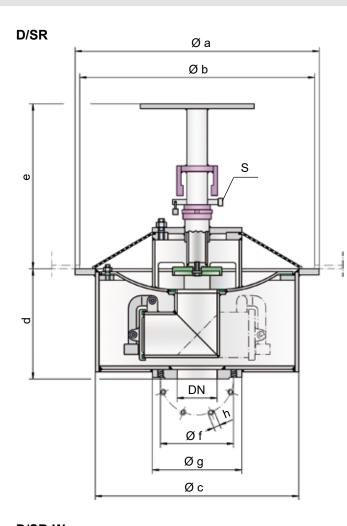


PROTEGO® D/SR and D/SR-W





Function and Description

The PROTEGO® roof drain valves D/SR or D/SR-W have the function of an inlet cup, which collects the rainwater from the floating roof through the scissor pipes of a PROTEGO® floating roof drainage system, e.g., SE/K or SE/CK, into the sewage system.

Under normal operating conditions, the roof drain valve is open. In case of any leakage, the non-return valve prevents the stored substance from escaping to the floating roof. The inlet screen protects the roof drain valve from any dirt, leaves, or nesting animals.

Design Types and Specifications

Two designs are available:

Roof drain valve with vertical connection D/SR

Roof drain valve with horizontal connection D/SR-W

As an option, a special design of the roof drain valve is available with protection against unauthorized closing of the quick-action shut-off (S).

Table 1: Dimensions D/SR		Dimensions in mm / inches	
DN	80 / 2"	100 / 4"	150 / 6"
а	550 / 21.65	600 / 23.62	650 / 25.59
b	490 / 19.29	540 / 21.26	590 / 23.23
С	450 / 17.72	500 / 19.69	550 / 21.65
d	240 / 9.45	280 / 11.02	330 / 12.99
е	490 / 19.29	490 / 19.29	490 / 19.29
f	160 / 6.3	180 / 7.09	240 / 9.45
g	200 / 7.87	220 / 8.66	285 / 11.22
h	M 16	M 16	M 20

Table 2: Dimensions D/SR-W Dimensions in mm / inches				
DN	80 / 2"	100 / 4"	150 / 6"	
а	550 / 21.65	600 / 23.62	650 / 25.59	
b	490 / 19.29	540 / 21.26	590 / 23.23	
С	450 / 17.72	500 / 19.69	550 / 21.65	
d	205 / 8.07	250 / 9.84	320 / 12.6	
е	490 / 19.29	490 / 19.29	490 / 19.29	
f	285 / 11.22	320 / 12.6	350 / 13.78	
g	150 / 5.91	180 / 7.09	225 / 8.86	

Table 3: Material selection				
Design	Α	В		
Housing	Steel	Stainless Steel		
Non-return valve	Red Brass	Red Brass		
Valve disc	Steel	Stainless Steel		
Quick-action shut-off	Steel	Stainless Steel		
Gasket	PUR	PUR		

The device must have sufficient corrosion resistance to the stored substance. If necessary, designs in special stainless steel quality should be selected.

Flange Connection Type

In type PROTEGO® D/SR, the housing bottom is equipped with a loose flange on the underside with threaded holes in accordance with EN 1092-1 or, optionally, to any other international standard.

In the standard model of PROTEGO® D/SR-W, the housing is equipped with a lateral flange connection in accordance with EN 1092-1 or, optionally, to any other international standard. An additional flange connection is available

Selection and Design

The specified maximum rainfall is required to determine the required nominal size. Alternatively, the connection size of the roof drain valve corresponds with the existing nominal dimension of the floating roof drainage system. Roof drain valves with 2 or 3 non-return valves are available as an option.

Necessary Data for Specification

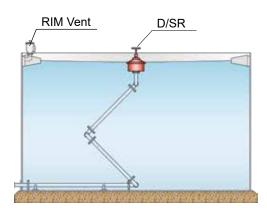
Maximum rainfall to be drained off (m³/h or CFH)

Material of floating roof

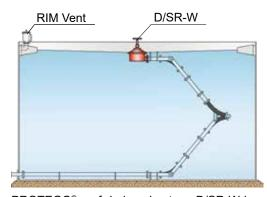
Connection size of the floating roof drainage system DN (mm or inches)

Design of floating roof drainage system

Application Examples



PROTEGO® roof drain valve type D/SR in combination with Floating roof drainage system PROTEGO® SE/CK



PROTEGO® roof drain valve type D/SR-W in combination with Floating roof drainage system PROTEGO® SE/K.

387