















Wall-surface mounting



Ceiling-surface mounting







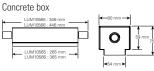
Recessed base



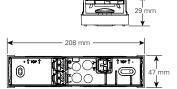
### Add-on housing







#### Add-on housing



#### CrystalWay 19021 CG-S

- Exclusive Exit sign panel luminaire with LED technology
- · Concise design with highly transparent frame and replaceable inner screen-printed pictograms
- Includes set of pictograms (arrow right, left, down, up, blind) for the most common applications
- Only one order number for wall or ceiling mounting
- · Expandable with extensive accessories, e.g. housing for ceiling recessing, wire suspension, pictograms for 90° wall mounting
- Unobtrusive, thin & slim electronic base (Height: only 22mm)
- Optimal recognition via high luminance of white contrast colour > 500 cd/m² according to DIN 4844-1 / ISO 3864-1 (for bright surroundings), and high uniformity Lmin/Lmax > 0.8
- Reduced battery costs due to of especially low power consumption
- Low operating costs due to of low effective power of 1.6 W only.
- Minimum maintenance effort and increased safety via use of LEDs with high service life (50,000 hours)
- Shortened inspection effort due to CEWA GUARD Technology
- Automatic function monitoring of up to 20 luminaires per circuit
- Reduced installation expenditures by STAR Technology

Viewing distance	20 m
Luminous flux $\Phi_{\text{E}}/\Phi_{\text{Nenn}}$ at end of rated operating time	100 %
Housing material	Polycarbonat
Housing colour	RAL 9003
Weight	0.4 kg
Type of mounting	Wall and ceiling mounting
Connection terminals	2 x 3 x 2.5 mm <sup>2</sup>
Connection voltage	220 – 240 V AC, 50/60 Hz 176 – 275 V DC
Power consumption mains operation (apparent power/effective power)	3.5 VA / 1.6 W
Current consumption- battery operation (220 V	) 7 mA
Permissible ambient temperature	-20 °C to +40 °C
Light source	LED strip

### **Ordering details**

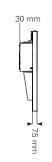
Туре	Scope of supply	Order-No.
CrystalWay 19021 CG-S	including pictogram set (Arrow right, left, down, up, blank)	40071354592

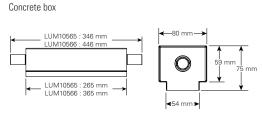
#### **Ordering details - Accessories**

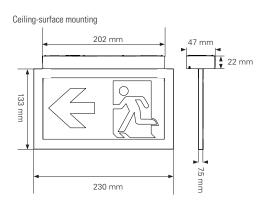
3		
Туре		Order-No.
Wire suspension kit, 20 m + 30 m		LUM10560
Recessed base, for ceiling mounting, 20 m		LUM10561
Recessed base with cover, for ceiling mounting, 20 m		LUM10563
Concrete box (suitable for recessed base with cover), 20 m		LUM10565
Add-on housing for CrystalWay 20 m for expanded spatial conditions, for wiring and cable infeed		LUM10567
Pictogram PU, ISO 7010, 20 m	₩ 🔁	LUM10573
Pictogram PL, ISO 7010, 20 m	← 2	LUM10574
Pictogram PR, ISO 7010, 20 m	<b>₹</b> →	LUM10575
Pictogram PA, ISO 7010, 20 m	<b>5</b>	LUM10577
Pictogram PU vertical, ISO 7010, 20 m	<b>₹</b>	LUM10584
Pictogram PL vertical, ISO 7010, 20 m	₹ •	LUM10585
Pictogram PR vertical, ISO 7010, 20 m	<u>₽</u>	LUM10586

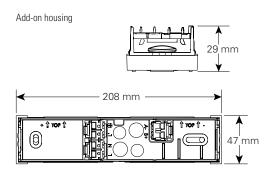
### Dimensions in mm, viewing distance 20 m

# Wall-surface mounting 133 mm 230 mm

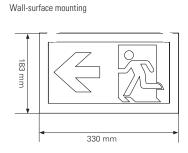


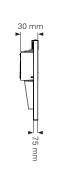


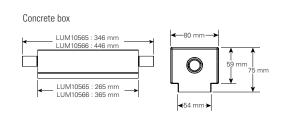




Dimensions in mm, viewing distance 30 m (XL)







## Ceiling-surface mounting

